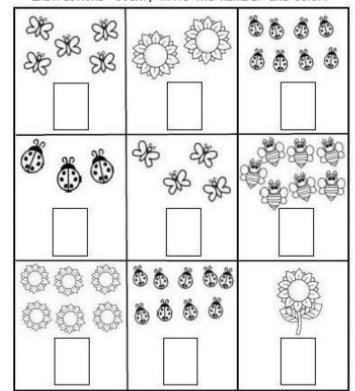
DAY	SUBJECT	OBJECTIVE		
1	Conversation	How many are there?		
		Count, write the number and color.		
2	Reading	Diana has flowers. Reading and		
		comprehension questions.		
3	Grammar	Verb to be. Read and complete sentences		
		using verb to be.		
4	Spelling	Review alphabet,		
		Review Spelling Bee words.		
5	Conversation	This is. What color is it?		
6	Reading	That is a turtle. I can see a girl. Reading and		
		comprehension questions.		
7	Grammar	Simple Present. Third person. Read and		
		answer.		
8	Spelling	Review spelling list # 2		
9	Conversation	Clothes. Identify and write the correct spelling.		
10	Grammar	Personal Pronouns. This and That		

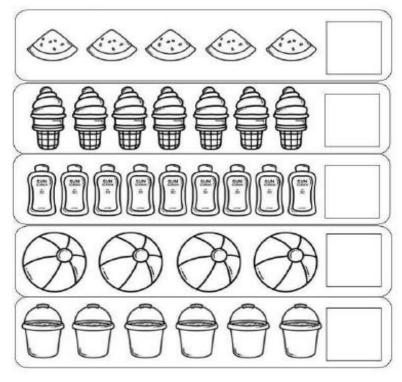
How many?

Instructions: Count, write the number and color.



How many?

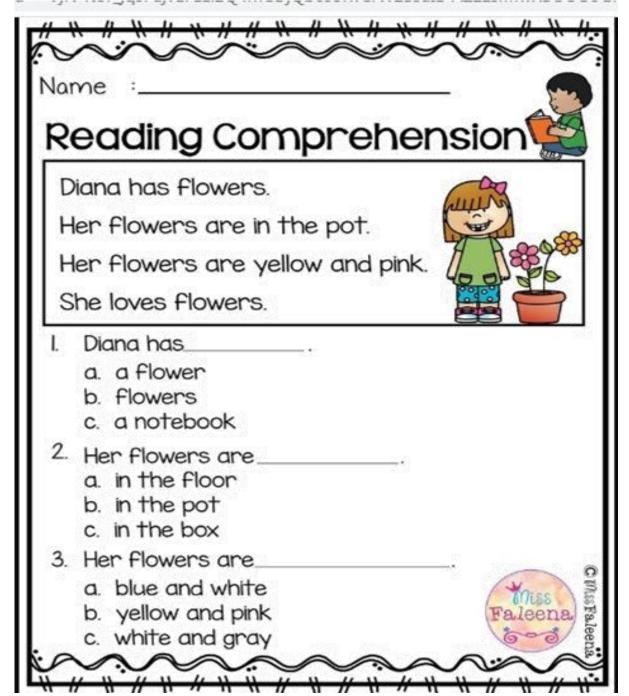
Instructions: Count, write the number and color.



There is There are

Topic 2:

https://www.englishexercises.org/makeagame/viewgame.asp?id=1274



https://learnenglishkids.britishcouncil.org/short-stories/dogs-life

https://learnenglishkids.britishcouncil.org/short-stories/goldilocks-and-the-three-bears

VERB	TO BE		
Write	e the correct	verb to be (is, are, am)	
1.	Ι	intelligent	
2.	You	young.	
3.	They	teachers.	
4.	We	dancers.	
5.	He	drinking.	
WRIT	ΓΕ THE VERB	TO BE IN NEGATIVE F	ORM (ISN'T- AREN'T- AM NOT)
1.	He	coming.	
2.	It	cold.	
3.	He	there.	
4.	They	at home.	
5.	We	singing.	
Circle	the correct	answer. (Affirmative)	
1.	Maria	dancing.	
	a) Are	b)isn′t	c)is
2.	The book	purpl	e.
	a) am not	b) are	c) is
3.	The cat	fat.	
	a) isn't	b) aren't	c) is
4.	Carla and Lu	iss	tudents.
	a) aren't	b)are	c)isn't

5. In spring _____ rainy.

a) Is

b) am not

c)are

Today	Wednesday.
It	_seven o´clock in the morning.
The children	at the school.
Their classroom _	beautiful and big.
There	twenty desks and twenty one chairs.
There	an orange door.
The classroom	closed.
There classroom.	twenty boys and twenty girls in the
They	standing up.
Only one girl	sitting on her chair.
Her name	Andrea.
Andrea	colouring her book.
Her pencil	in the school bag.
The teacher	standing next to the board.
She	talking now.
The students	not listening to her.
They	colouring.
https://www.engl	lishexercises.org/makeagame/viewgame.asp?id=2813
Action words	

COMPLETE THE STORY WITH IS, ARE AND AM.

https://www.englishexercises.org/makeagame/viewgame.asp?id=9130#a

2019-2020



1. bedroom	2. bird	3. boots	4. brick
5. brother	6. bus	7. candy	8. chair
9. clap	10.comb	11.couch	12. cup
13.desk	14. dress	15.fast	16. father
17.fish	18.flower	19.food	20.frog
21.giraffe	22. hamster	23. hand	24. happy
25.head	26.home	27.horse	28. house
29. kitchen	30. kiwi	31.lamp	32. Monda
33.mother	34. night	35.nose	36. park
37.pretty	38.rain	39. refrigerator	40.rock
41.roots	42.sand	43. seed	44. shoes
45.short	46. sister	47.sleep	48. slow
49.small	50. snail	51.spider	52. stem
53.stone	54. street	55.three	56.tree
57. window	58.wood	59. yard	60. young


Day 5


Colours


https://www.englishexercises.org/makeagame/viewgame.asp?id=1016

This - that

https://www.englishexercises.org/makeagame/viewgame.asp?id=4617







Name :
Reading Comprehension Read the story. Put a mark in the correct sentence and an mark in the incorrect sentence.
That is a turtle. The turtle is green. The turtle is little. The turtle is on a log.
That is a rabbit.
That is a turtle.
The turtle is green.
The turtle is yellow.
The turtle is little.
The turtle is on a log.
The turtle is on a rock.

https://learnenglishkids.britishcouncil.org/short-stories/angel-look-out
https://learnenglishkids.britishcouncil.org/short-stories/my-favourite-clothes
https://learnenglishkids.britishcouncil.org/short-stories/whats-noise

SIMPLE PRESENT

Circ	0 +	ho	correc	+	ver	h
		110		- 1	V C	u

1.	She	(keep-keeps) the toys in the box.
2.	. He	(paints-paint) a picture.
3.	. They	(give-gives) us a lot of presents.
4.	. The caterpillars	(becomes-becomes) into butterflies.
5.	cold.	_ (close-closes) the window because of the
Write	e do/does	
1.	th	ey deliver the food?
2.	sh	e like spring?
3.	we	eat pancakes?
4.	yo	u read the story of "my town".
5.	Ko	ty Perry sing at the concert?
WRIT	TE THE CORRECT FORM	OF THE VERB
1.	She	_ (draw) a picture.
2.	. We	_(draw) in the garden.
3.	. I	_(offer) a cake to my friend.
4.	. It	_ (sit down) next to me.
5.	. We	(wear) a new dress.

WRITE THE CORRECT FORM OF THE VERB; USE THE WORDS FROM THE BOX.

	Ed	ıt	brush	wash	fly	study	
	1.	Sam		piz:	za.		
	2.	Betty _		her	hands ever	y day.	
	3.	They		the	eir teeth af	ter eating.	
	4.	The bird	I	arc	ound my hou	ISE.	
	5.	We		our	guides ever	y day.	
PU			T WORDS		CORRECT	ORDER.	
	1. is / new / sweater./ That/ my						
	2. This / orange / is / colour. / Paul's						
	3. gray scarf. / is / That / a						
	4. is / my / This / book.						
	5. to	y. / That/	/Ana´s/is				

2019-2020



1. animals	2. ask
3. backpack	4. baker
5. beautiful	6. building
7. bushes	8. camel
9. cloudy	10.cold
11.desert	12.drink
13.eagle	14.eraser
15.friendly	16.fruit
17.grocery	18.grumpy
19.helmet	20.knees
21.library	22. marker
23.mouth	24.nice
25.nose	26. notebook
27.nurse	28. office
29. party	30. people
31.pet shop	32.recess
33.ride	34.roots
35.school	36.scissors
37.season	38.shark

Body

https://www.englishexercises.org/makeagame/viewgame.asp?id=6543

GAME

https://www.gamestolearnenglish.com/clothes-game/



PERSONAL PRONOUNS

Write the correct personal pronoun

1.	My name is Luis.	six yea	rs old.	
2.	The children are my friends		are from	Japan.
3.	John and Paul look alike a mos	t people as the	m. Are	twins?
4.	Paul and I like to play soccer.		play at s	chool.
5.	John likes to play tennis.		_ plays with hi	s neighbours.
REPL.	ACE THE WORK IN BRACKETS	BY A PERSON	NAL PRONOUN	1
1.	is playin	g. (boy)		
2.	is eating	g. (cat)		
3.	are slee	ping on the bea	d. (Mom and Do	ad)
4.	My name is Charlie.		_ like to pla	y basketball.
	((Charlie)			
5.	cooks a	delicious meal.	(My family)	
	a) She b) he	2	c) I	
Prono	ouns			
https	:://www.englishexercises.org/m	akeagame/view	vgame.asp?id=1	014
https	:://www.englishexercises.org/m	akeagame/view	vgame.asp?id=2	<u> </u>
			——————————————————————————————————————	